Frequency Synthesizer

KSN-2009N-219+

50Ω 1949 to 2009 MHz

The Big Deal

- · Low phase noise and spurious
- · Robust design and construction
- Small size 0.80" x 0.58" x 0.15"



CASE STYLE: DK1042

Product Overview

The KSN-2009N-219+ is a Frequency Synthesizer, designed to operate from 1949 to 2009 MHz for W-CDMA application. The KSN-2009N-219+ is packaged in a metal case (size of 0.80" x 0.58" x 0.15") to shield against unwanted signals and noise.

Key Features

Feature	Advantages
Low phase noise and spurious: • Phase Noise: -104 dBc/Hz typ. @ 10 kHz offset • Comparison Spurious: -94 dBc typ. • Reference Spurious: -100 dBc typ.	Low phase noise and spurious improve system EVM (Error Vector Magnitude).
Robust design and construction	To enhance the robustness of KSN-2009N-219+, each internal component is secured to the substrate with chip bonder, thereby eliminating the risk of tombstoning during subsequent solder reflow operations by the customer.
Small size, 0.80" x 0.58" x 0.15"	The small size enables the KSN-2009N-219+ to be used in compact designs.







Frequency Synthesizer

KSN-2009N-219+

 50Ω 1949 to 2009 MHz

Features

- Integrated VCO + PLL
- · Low phase noise and spurious
- · Robust Design and Construction
- Low operating voltage (VCC VCO=+5V, VCC PLL=+3.3V)
- Small size 0.80" x 0.58" x 0.15"



CASE STYLE: DK1042 PRICE: \$29.95 ea. QTY (1-9)

+ RoHS compliant in accordance with EU Directive (2002/95/EC)

The +Suffix has been added in order to identify RoHS Compliance. See our web site for RoHS Compliance methodologies and qualifications.

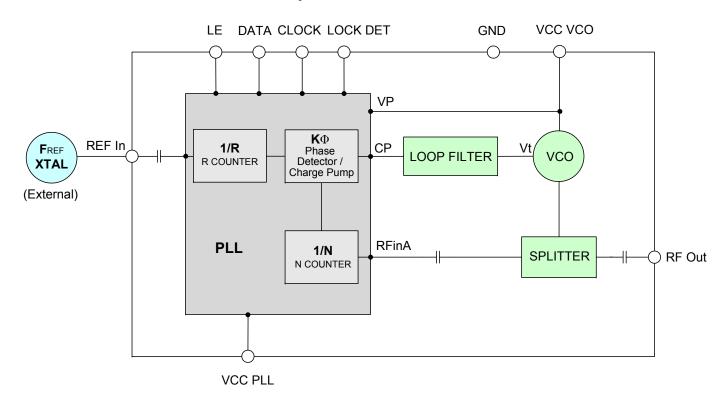
Applications

W-CDMA

General Description

The KSN-2009N-219+ is a Frequency Synthesizer, designed to operate from 1949 to 2009 MHz for W-CDMA application. The KSN-2009N-219+ is packaged in a metal case (size of 0.80" x 0.58" x 0.15") to shield against unwanted signals and noise. To enhance the robustness of KSN-2009N-219+, each internal component is secured to the substrate with chip bonder, thereby eliminating the risk of tombstoning during subsequent solder reflow operations by the customer.

Simplified Schematic





IF/RF MICROWAVE COMPONENTS • ISO 9001 ISO 14001 AS 9100 CERTIFIED OR OHS compliant
P.O. Box 350166, Brooklyn, New York 11235-0003 (718) 934-4500 Fax (718) 332-4661

The Design Engineers Search Engine finds the model you need, Instantly • For detailed performance specs & shopping online see



REV. OR M126018 EDR-8630/1F1 KSN-2009N-219 Category-A1 RAV 100321 Page 2 of 11

Electrical Specifications (over operating temperature -40°C to +85°C)

Parameters	Test Conditions	Min.	Тур.	Max.	Units			
Frequency Range	-	1949	-	2009	MHz			
Step Size		-	-	200	-	kHz		
Settling Time		Within ± 1 kHz	-	25	-	mSec		
Output Power		-	0	+3	+6	dBm		
		@ 100 Hz offset	-	-70	-	92		
		@ 1 kHz offset	-	-73	-68			
SSB Phase Noise		@ 10 kHz offset	-	-104	-98	dBc/Hz		
		@ 100 kHz offset	-	-126	-120			
		@ 1 MHz offset	-	-146	-138			
Integrated SSB Phase Noise		@ 100 Hz -1 MHz offset	-	-36	-	dBc		
Reference Spurious Suppress	sion	Ref. Freq. 26 MHz	-	-100	-80			
Comparison Spurious Suppre	ssion	Step Size 200 kHz	-	-94	-80	dBo		
Non - Harmonic Spurious Sup	pression	-	-	-90	-	dBc		
Harmonic Suppression		-	-	-25	-17			
VCO Supply Voltage		+5.00	4.75	+5.00	5.25	V		
PLL Supply Voltage		+3.30	3.15	+3.30	3.45	<u> </u>		
VCO Supply Current		-	-	47	55	mA mA		
PLL Supply Current		-	-	6	17	IIIA		
	Frequency	26 (square wave)	-	26	-	MHz		
Reference Input	Amplitude	1	-	1	-	V _{P-P}		
(External)	Input impedance	-	-	100	-	ΚΩ		
	Phase Noise @ 1 kHz offset	-	-	-130	-	dBc/Hz		
RF Output port Impedance		-	-	50	-	Ω		
Input Logic Level	Input high voltage	-	2.80	-	-	V		
Imput Logic Level	Input low voltage	-	-	-	0.60	V		
Digital Lock Detect	Locked	-	2.75	-	3.45	V		
Digital Lock Detect	Unlocked	-	0.40		0.40	V		
Frequency Synthesizer PLL	-	ADF4118						
PLL Programming		-	3-wire serial 3.3V CMOS					
	F_Register	-	(MSB) X0XXX00000X0010010010 (LSB)			LSB)		
Register Map @ 2009 MHz	N_Register	-	(MSB) 100001001110011110101 (LSB)					
	R_Register	-	(MSB) 1XXXX0000001000001000 (LSB)			_SB)		

Absolute Maximum Ratings

Parameters	Ratings
VCO Supply Voltage	6V
PLL Supply Voltage	6V
VCO Supply Voltage to PLL Supply Voltage	-0.3V to +5.5V
Reference Frequency Voltage	-0.3Vmin, VCC PLL +0.3Vmax
Data, Clock, LE Levels	-0.3Vmin, VCC PLL +0.3Vmax
Operating Temperature	-40°C to +85°C
Storage Temperature	-55°C to +100°C

Permanent damage may occur if any of these limits are exceeded



IF/RF MICROWAVE COMPONENTS • ISO 9001 ISO 14001 AS 9100 CERTIFIED ORONGIANT P.O. Box 350166, Brooklyn, New York 11235-0003 (718) 934-4500 Fax (718) 332-4661

P.O. Box 350166, Brooklyn, New York 11235-0003 (718) 934-4500 Fax (718) 332-4661

The Design Engineers Search Engine finds the model you need, Instantly • For detailed performance specs & shopping online see



Typical Performance Data

FREQUENCY	POWER OUTPUT			VCO CURRENT			PLL CURENT			
(MHz)		(dBm)			(mA)			(mA)		
	-45°C	+25°C	+85°C	-45°C	+25°C	+85°C	-45°C	+25°C	+85°C	
1949	3.14	3.30	3.31	45.24	47.39	48.77	5.31	6.83	8.14	
1955	3.18	3.33	3.35	45.29	47.43	48.79	5.30	6.82	8.14	
1961	3.22	3.37	3.38	45.32	47.46	48.81	5.30	6.82	8.14	
1967	3.26	3.41	3.42	45.36	47.49	48.83	5.31	6.82	8.14	
1973	3.30	3.45	3.46	45.40	47.52	48.85	5.31	6.82	8.14	
1979	3.33	3.49	3.50	45.44	47.55	48.87	5.32	6.83	8.15	
1985	3.37	3.53	3.54	45.48	47.58	48.88	5.33	6.84	8.16	
1991	3.40	3.56	3.58	45.51	47.60	48.89	5.34	6.85	8.17	
1997	3.37	3.54	3.57	45.54	47.62	48.90	5.34	6.85	8.17	
2003	3.35	3.53	3.56	45.57	47.64	48.91	5.33	6.85	8.17	
2009	3.32	3.50	3.54	45.59	47.65	48.93	5.34	6.85	8.18	

FREQUENCY		HARMONICS (dBc)					
(MHz)		F2			F3		
	-45°C	+25°C	+85°C	-45°C	+25°C	+85°C	
1949	-37.18	-34.92	-33.55	-25.22	-28.26	-29.56	
1955	-37.42	-34.94	-33.59	-25.75	-27.67	-30.18	
1961	-37.42	-35.08	-33.32	-25.47	-27.13	-30.10	
1967	-37.42	-35.22	-33.06	-25.18	-26.59	-30.03	
1973	-37.06	-35.31	-32.85	-24.94	-26.14	-29.94	
1979	-37.06	-35.15	-32.90	-24.93	-26.12	-29.75	
1985	-37.06	-34.99	-32.95	-24.92	-26.10	-29.56	
1991	-38.02	-34.90	-33.02	-24.80	-26.07	-29.29	
1997	-38.02	-35.19	-33.22	-24.13	-26.02	-28.64	
2003	-38.02	-35.48	-33.42	-23.46	-25.96	-27.98	
2009	-38.73	-35.70	-33.59	-22.87	-25.96	-27.36	



EDEOUENOV	PH	IASE NOIS	E (dBc/Hz) @OFFSE	TS				
FREQUENCY (MHz)	+25°C								
, ,	100Hz	1kHz	10kHz	100kHz	1MHz				
1949	-72.23	-74.53	-105.13	-126.51	-146.03				
1955	-72.77	-72.25	-104.98	-126.63	-146.43				
1961	-71.89	-72.13	-104.84	-126.59	-146.55				
1967	-71.01	-72.02	-104.70	-126.55	-146.67				
1973	-70.15	-72.07	-104.61	-126.51	-146.76				
1979	-69.39	-72.96	-104.71	-126.51	-146.67				
1985	-68.63	-73.86	-104.82	-126.52	-146.58				
1991	-68.01	-74.49	-104.89	-126.51	-146.48				
1997	-68.10	-73.85	-104.79	-126.42	-146.39				
2003	-68.18	-73.21	-104.69	-126.34	-146.29				
2009	-66.51	-75.13	-104.53	-126.26	-146.51				

FREQUENCY	PH	PHASE NOISE (dBc/Hz) @OFFSETS						
(MHz)		-45°C						
, ,	100Hz	1kHz	10kHz	100kHz	1MHz			
1949	-71.54	-75.83	-105.42	-127.41	-147.71			
1955	-70.40	-74.82	-105.44	-127.35	-147.46			
1961	-70.77	-74.43	-105.55	-127.39	-147.55			
1967	-71.14	-74.05	-105.67	-127.43	-147.64			
1973	-71.44	-73.78	-105.73	-127.47	-147.71			
1979	-71.39	-74.06	-105.55	-127.46	-147.67			
1985	-71.33	-74.34	-105.36	-127.45	-147.63			
1991	-71.20	-74.53	-105.20	-127.43	-147.58			
1997	-70.65	-74.27	-105.16	-127.38	-147.52			
2003	-70.10	-74.01	-105.12	-127.33	-147.46			
2009	-68.58	-74.14	-105.22	-127.32	-147.33			

FREQUENCY	PHASE NOISE (dBc/Hz) @OFFSETS								
(MHz)		+85°C							
_ ` ´	100Hz	1kHz	10kHz	100kHz	1MHz				
1949	-69.94	-71.59	-103.92	-125.55	-145.77				
1955	-71.68	-71.59	-103.77	-125.43	-144.94				
1961	-71.20	-72.13	-103.83	-125.40	-145.21				
1967	-70.72	-72.67	-103.88	-125.36	-145.48				
1973	-70.23	-73.08	-103.89	-125.32	-145.69				
1979	-69.66	-72.86	-103.64	-125.28	-145.63				
1985	-69.10	-72.63	-103.39	-125.23	-145.56				
1991	-68.55	-72.40	-103.18	-125.18	-145.51				
1997	-68.04	-72.13	-103.20	-125.10	-145.48				
2003	-67.54	-71.86	-103.21	-125.03	-145.45				
2009	-66.49	-71.49	-103.02	-125.00	-144.87				



IF/RF MICROWAVE COMPONENTS • ISO 9001 ISO 14001 AS 9100 CERTIFIED O RoHS compliant P.O. Box 350166, Brooklyn, New York 11235-0003 (718) 934-4500 Fax (718) 332-4661



COMPARISON SPURIOUS ORDER	COMPARISON SPURIOUS @ Fcarrier 1949MHz+(n*Fcomparison) (dBc) note 1		COMPARISON SPURIOUS @ Fcarrier 1979MHz+(n*Fcomparison) (dBc) note 1			COMPARISON SPURIOUS @ Fcarrier 2009MHz+(n*Fcomparison) (dBc) note 1			
n	-45°C	+25°C	+85°C	-45°C	+25°C	+85°C	-45°C	+25°C	+85°C
-5	-108.15	-105.16	-113.47	-115.54	-115.25	-114.47	-114.70	-118.11	-115.55
-4	-115.72	-117.51	-114.38	-119.73	-116.26	-112.68	-113.59	-109.84	-111.39
-3	-111.62	-112.47	-107.64	-115.35	-115.42	-112.72	-113.65	-110.05	-112.30
-2	-105.60	-110.19	-103.62	-110.30	-109.16	-106.07	-111.18	-102.27	-105.91
-1	-91.63	-95.07	-90.96	-91.09	-94.42	-93.05	-96.11	-90.78	-96.70
o ^{note 2}	-	-	-	-	-	-	-	-	-
+1	-95.06	-94.68	-92.26	-96.50	-98.50	-94.59	-96.83	-93.97	-95.16
+2	-107.82	-106.06	-103.13	-108.15	-110.35	-107.64	-110.01	-106.99	-107.09
+3	-111.32	-115.82	-110.37	-115.03	-113.72	-110.48	-116.28	-107.63	-112.88
+4	-114.13	-114.52	-118.15	-119.73	-121.18	-115.99	-116.00	-112.59	-113.52
+5	-107.11	-104.26	-109.82	-119.40	-119.33	-119.36	-113.42	-117.18	-115.30

Note 1: Comparison frequency 200 kHz

Note 2: All spurs are referenced to carrier signal (n=0).

REFERENCE SPURIOUS ORDER	REFERENCE SPURIOUS @ Fcarrier 1949MHz+(n*Freference) (dBc) note 3		REFERENCE SPURIOUS @ Fcarrier 1979MHz+(n*Freference) (dBc) note 3			REFERENCE SPURIOUS @ Fcarrier 2009MHz+(n*Freference) (dBc) note 3			
n	-45°C	+25°C	+85°C	-45°C	+25°C	+85°C	-45°C	+25°C	+85°C
-5	-123.58	-133.23	-132.29	-116.96	-122.12	-122.64	-114.51	-121.04	-128.43
-4	-120.97	-123.62	-127.79	-123.14	-126.82	-126.97	-126.98	-128.95	-127.85
-3	-129.14	-129.66	-127.47	-132.07	-131.25	-133.18	-133.41	-130.90	-132.59
-2	-109.03	-109.47	-110.25	-108.51	-110.02	-109.76	-109.11	-109.52	-111.07
-1	-103.25	-101.94	-99.90	-102.32	-100.30	-99.17	-101.53	-99.48	-98.65
o ^{note 4}	-	-	-	-	-	-	-	-	-
+1	-101.40	-100.64	-100.79	-101.34	-101.96	-101.02	-103.65	-101.57	-102.73
+2	-106.31	-108.75	-108.76	-107.33	-108.17	-109.27	-108.30	-108.38	-109.89
+3	-126.26	-129.67	-125.61	-126.03	-127.57	-127.75	-127.76	-126.95	-129.88
+4	-123.56	-124.58	-129.07	-127.27	-128.56	-127.48	-132.40	-128.65	-130.54
+5	-121.82	-124.41	-127.59	-115.76	-119.39	-121.47	-114.37	-120.60	-127.26

Note 3: Reference frequency 26 MHz

Note 4: All spurs are referenced to carrier signal (n=0).

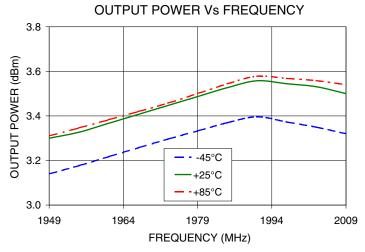


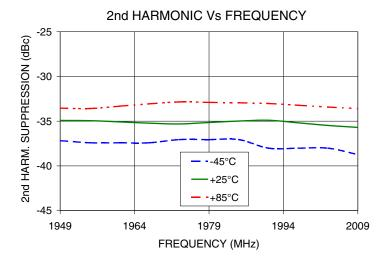
IF/RF MICROWAVE COMPONENTS • ISO 9001 ISO 14001 AS 9100 CERTIFIED O RoHS compliant
P.O. Box 350166, Brooklyn, New York 11235-0003 (718) 934-4500 Fax (718) 332-4661

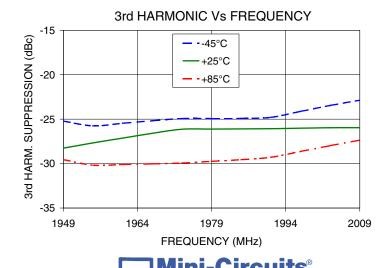
The Design Engineers Search Engine finds the model you need, Instantly • For detailed performance specs & shopping online see



Typical Performance Curves



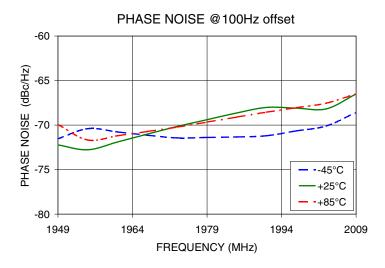


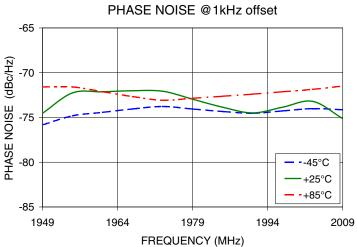


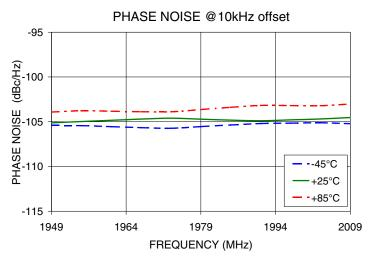
IF/RF MICROWAVE COMPONENTS • ISO 9001 ISO 14001 AS 9100 CERTIFIED O ROHS compliant P.O. Box 350166, Brooklyn, New York 11235-0003 (718) 934-4500 Fax (718) 332-4661

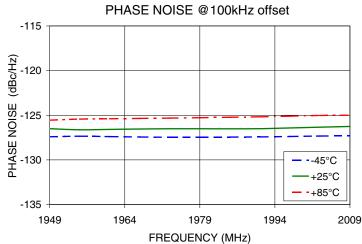
P.O. Box 350166, Brooklyn, New York 11235-0003 (718) 934-4500 Fax (718) 332-4661

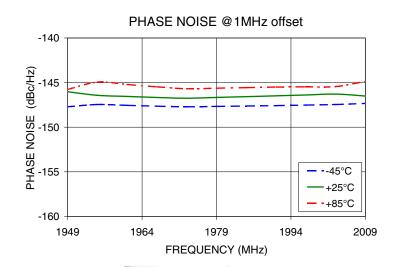
The Design Engineers Search Engine finds the model you need, Instantly • For detailed performance specs & shopping online see









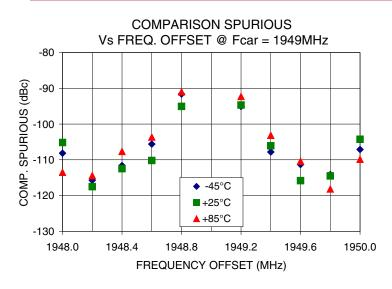


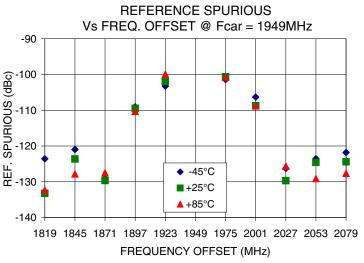
IF/RF MICROWAVE COMPONENTS • ISO 9001 ISO 14001 AS 9100 CERTIFIED © RoHS compliant P.O. Box 350166, Brooklyn, New York 11235-0003 (718) 934-4500 Fax (718) 332-4661

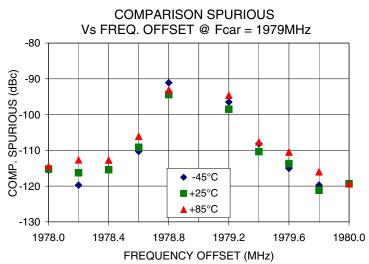
F.O. Box 3501166, Brooklyn, New York 11235-0003 (116) 934-4500 Fax (119) 932-4001

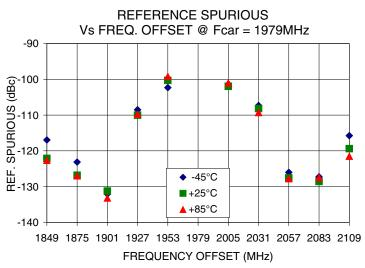
The Design Engineers Search Engine finds the model you need, Instantly • For detailed performance specs & shopping online see

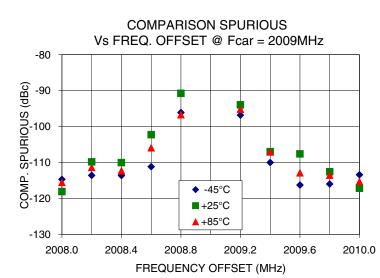
minicircuits.com

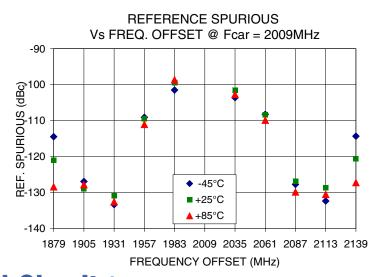












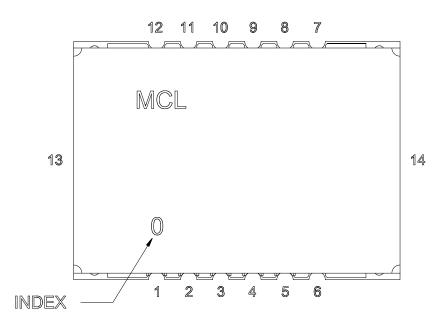
IF/RF MICROWAVE COMPONENTS • ISO 9001 ISO 14001 AS 9100 CERTIFIED OF ROHS compliant P.O. Box 350166, Brooklyn, New York 11235-0003 (718) 934-4500 Fax (718) 332-4661

P.O. Box 350166, Brooklyn, New York 11235-0003 (718) 934-4500 Fax (718) 332-4661

The Design Engineers Search Engine finds the model you need, Instantly • For detailed performance specs & shopping online see



Pin Configuration

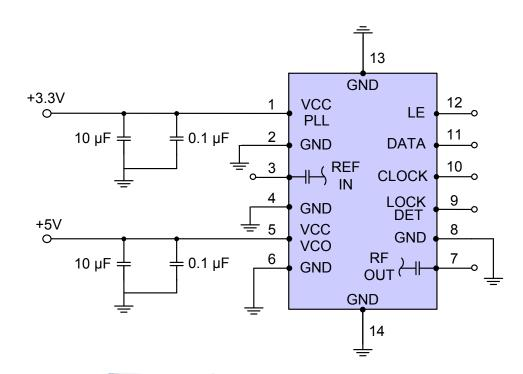


Pin Connection

Pin Number	Function
1	VCC PLL
2	GND
3	REF IN
4	GND
5	VCC VCO
6	GND
7	RF OUT
8	GND
9	LOCK DET
10	CLOCK
11	DATA
12	LE
13	GND
14	GND

Recommended Application Circuit

Note: REF IN and RF OUT ports are internally AC coupled.

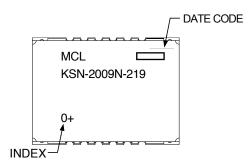




IF/RF MICROWAVE COMPONENTS • ISO 9001 ISO 14001 AS 9100 CERTIFIED ₺ RoHS compliant P.O. Box 350166, Brooklyn, New York 11235-0003 (718) 934-4500 Fax (718) 332-4661



Device Marking



Additional Detailed Technical Information

Additional information is available on our web site. To access this information enter the model number on our web site home page.

Case Style: DK1042

Tape & Reel: TR-F28

Suggested Layout for PCB Design: PL-249

Evaluation Board: TB-567-1+

Environment Ratings: ENV03T2

